

NATURAL HISTORY MUSEUM LOS ANGELES COUNTY The Natural History Museum of Los Angeles County

**SENSORY GUIDE** 

NHM.ORG

NATURAL HISTORY MUSEUM LOS ANGELES COUNTY

### The Natural History Museum of Los Angeles County SENSORY GUIDE

#### NHM.ORG

Updated Sep. 30, 2019

Welcome to the Natural History Museum of Los Angeles County. Guests may use this Sensory Guide to help identify sensory friendly spaces within the Museum. Use this guide to determine the levels of light, sound and touchable elements in each exhibition space.

We recognize we may not have accounted for all sensitivities. Please speak with any Guest Relations Associate or Security if your family needs additional assistance.

The exhibitions in the Museum may change from time to time, please check the website before your visit to find out what is on display.

#### **More Information**

Everyone is welcome at the Natural History Museum of Los Angeles County. We offer a variety of free programs and resources to make the Museum accessible and enjoyable for all guests.

Visit the Plan Your Visit page at NHM.ORG to learn more.



## **SENSORY GUIDE**

Exhibition Space	Floor, Description	Sound Rating	Light Rating	Touch Rating
Grand Foyer	<b>Level 1</b> This is the Museum's main entryway. See the Dueling Dinosaurs and keep your eye out for volunteers with touchable specimens. When busy, this space can be loud.	нідн	MODERATE	LOW
Dinosaur Hall	<b>Level 1</b> Our most popular hall, with a lot to see! This space is well lit, often busy, and can get quite noisy. This hall has some opportunity for interaction in both touching fossil casts and touch screens.	HIGH	HIGH	MODERATE
Age of Mammals	<b>Level 1</b> This two-level exhibition has bright natural light with spaces to sit down throughout, and an elevator and stairs to provide access to the Mezzanine level. Look for interactive touch screens on both levels.	MODERATE	MODERATE	LOW
Becoming Los Angeles	<b>Level 1</b> This large exhibition tells the history of Los Angeles. Video screens as well as the open nature of the exhibition can cause echoing. Opportunities to sit down exist throughout the exhibition.	MODERATE	MODERATE	LOW
North American/African Mammal Halls	<b>Level 1/Level 2</b> These halls feature intricate diorama scenes with taxidermied animals. These low-lit exhibitions are popular among school visitors and tend to echo. Look for volunteers with touchable specimens near entrances!	MODERATE	LOW	LOW
Gem and Mineral Hall	<b>Level 1</b> This very low-light exhibition is carpeted, which reduces noise some, but still gets noisy on busier days. There are a few opportunities to touch mineral specimens.	MODERATE	LOW	LOW
Discovery Center	<b>Level 2</b> This space is very interactive! It includes an insect zoo, fossil dig pits, and many touchable elements. It is heavily visited and can get loud on some days. The hall is a bright, open space that has an elevator to the first floor.	HIGH	HIGH	HIGH



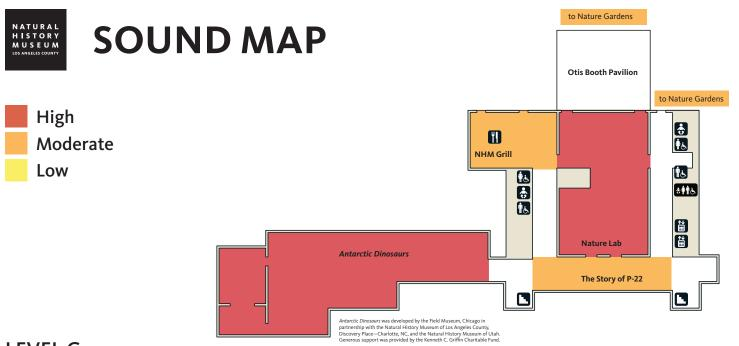
# **SENSORY GUIDE**

Exhibition Space	Floor, Description	Sound Rating	Light Rating	Touch Rating
Dinosaur Encounters	<b>Level 2</b> This live theater performance features a life-size full-suit dinosaur puppet. It takes place on a stage in the North American Mammal Hall, Level 2. The show uses bright stage lights. The performers are using a microphone and it can be very noisy in the hall. You are seated on the floor sometimes very close to other people or on a wooden bench.	нідн	MODERATE	MODERATE
Sensory-Friendly Dinosaur Encounters	<b>Level 2</b> This live theater performance is similar to our Dinosaur Encounters above, but tailored to be more sensory-friendly. There are a variety of seating options including mats and bean bags, the show lighting is softer and the room itself is warmly lit. The microphones are only mildly amplified. There are areas in the back of the room away from the performance with comfortable pillows.	MODERATE	LOW	LOW
Bird Hall	<b>Level 2</b> The bird hall is large, encompassing 5 rooms, and packed with specimens. Many exhibit sounds are button activated, so noise levels can vary. At the end of the hall are three immersive areas: 1. A marsh with light that transitions from "day" to "night" 2. A mountain area with relatively low light and bird noises 3. A rainforest with very low light and bird noises	MODERATE	MODERATE	HIGH
Marsh	<b>Level 2</b> The Marsh is part of the Bird Hall exhibition. The light transitions from "day" to "night" in this space. There are also bird sounds in this space.	LOW	MODERATE	LOW
Rainforest Hall	<b>Level 2</b> The Rainforest is part of hte Bird Hall exhibition, and is found at the very end of the hall. It is very low light and features bird sounds.	нідн	LOW	LOW
Visible Vault	<b>Level 2</b> This space is a wide hallway with Meso-American artifacts displayed in glass cases on either side. There are two touch- activated screens, which highlight objects. There is very low light in this section and hard surfaces can create an echo.	LOW	LOW	LOW
Image: Second system   Image: Second system	<b>Level 2</b> This space is a long, wide hallway with a glass window that allows guests to see fossil preparators at work cleaning fossils from the collection. This space is bright.	MODERATE	MODERATE	LOW

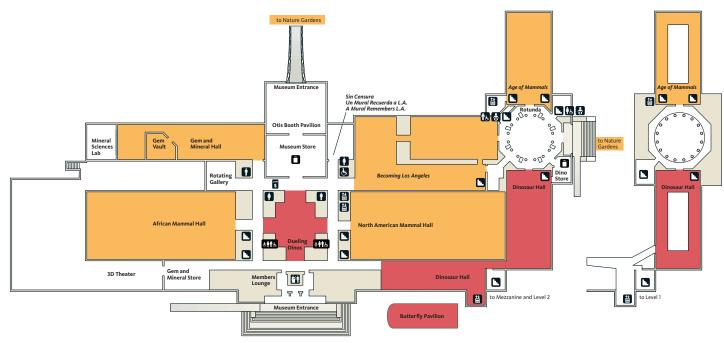


## **SENSORY GUIDE**

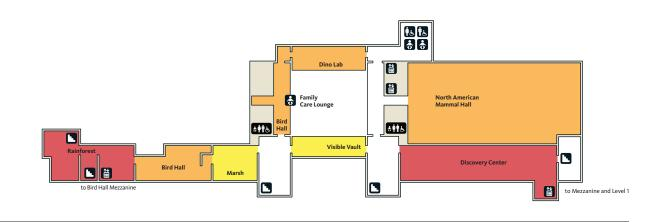
Exhibition Space	Floor, Description	Sound Rating	Light Rating	Touch Rating
Nature Lab	<b>Level G</b> The Nature Lab is a large space with interactive elements. It has live animal displays. The space is very bright and can be noisier on busier days.	нідн	нідн	HIGH
The Story of P-22	<b>Level G</b> This temporary exhibition features the story of mountain lion P-22. It is a bright space with many interactive and touchable elements. There is a projection on the floor guests can step on.	MODERATE	MODERATE	HIGH
Antarctic Dinosaurs	<b>Level G</b> Our newest temporary exhibit is immersive and relatively interactive, with lots of touchable elements. The light throughout is very low and there is a good deal of ambient noise that can be heard carrying from other parts of the exhibit, making it a noisy space throughout.	нідн	LOW	MODERATE
Museum Cafe	<b>Level G/Outside</b> On busy days the Café will be bustling during the lunch hours (from around 11:30 – 2:00). Seek seating on the patio or in the indoor hallway outside the Café entrance for a quieter place to enjoy food. Food orders can also be taken to-go and eaten elsewhere.	MODERATE	нідн	LOW
Nature Gardens	<b>Outside</b> The Nature Gardens is a large outdoor space that surrounds the Museum. It has a water feature, pond, additional seating areas, areas of bright sun and shade. Guests are encouraged to touch and smell the plants but not to pick them. Guests will also see some wildlife living in the gardens.	MODERATE	HIGH	нібн
Butterfly/Spider Pavilion	<b>Outside</b> The Pavilion is an enclosed outdoor space that features our seasonal Butterfly Pavilion (Spring-Fall) and Spider Pavilion (Fall). Guests can see the animals in their natural environment out- side enclosures. It is not temperature controlled, there is timed ticketing to enter and can be busy during peak times. Guests are encouraged to look but not touch the live animals in this space.	нідн	HIGH	LOW



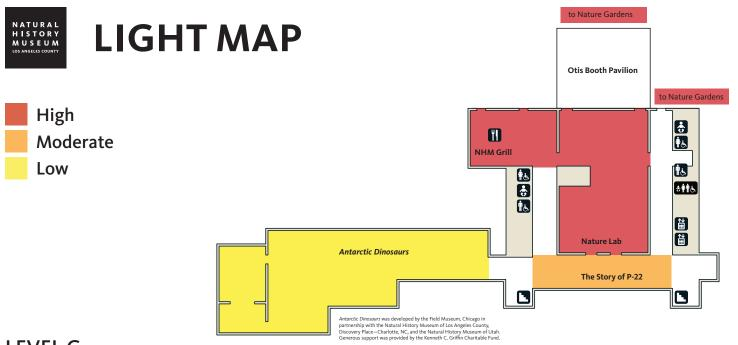
### LEVEL G



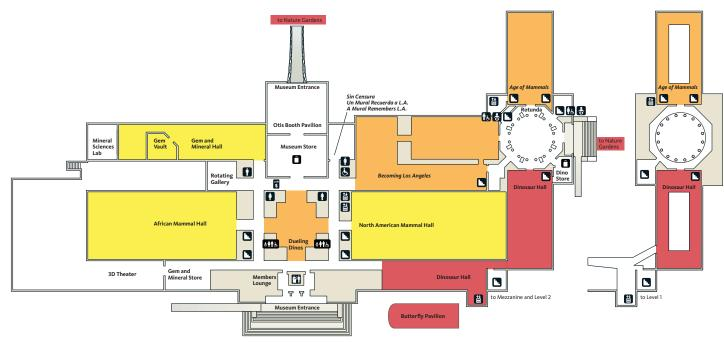
LEVEL 1



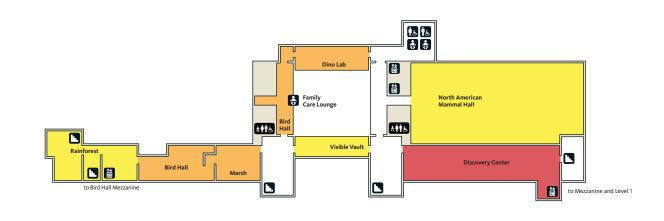
### LEVEL 2



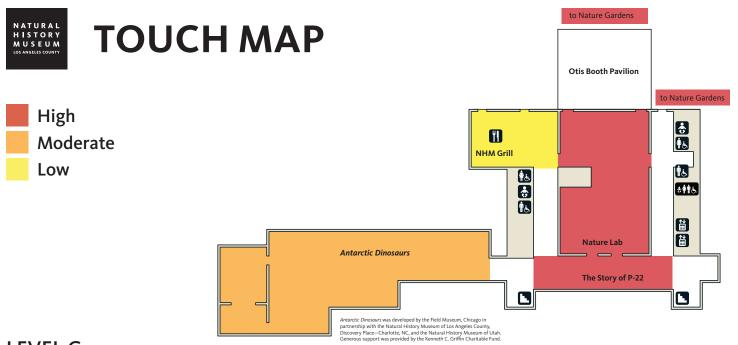
### LEVEL G



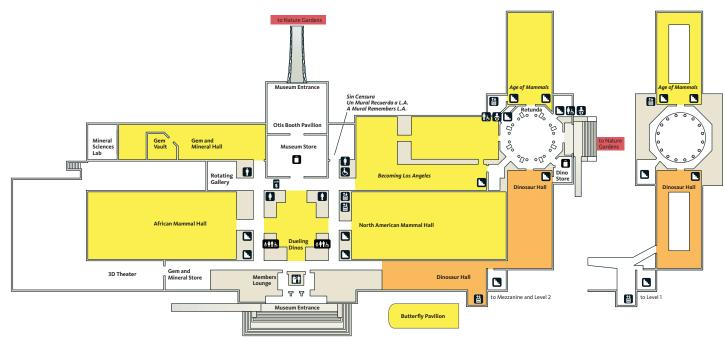
LEVEL 1



LEVEL 2



### LEVEL G



LEVEL 1

